## **Essential Services**

REVENUES

Local choices Local Action

### REVENUES

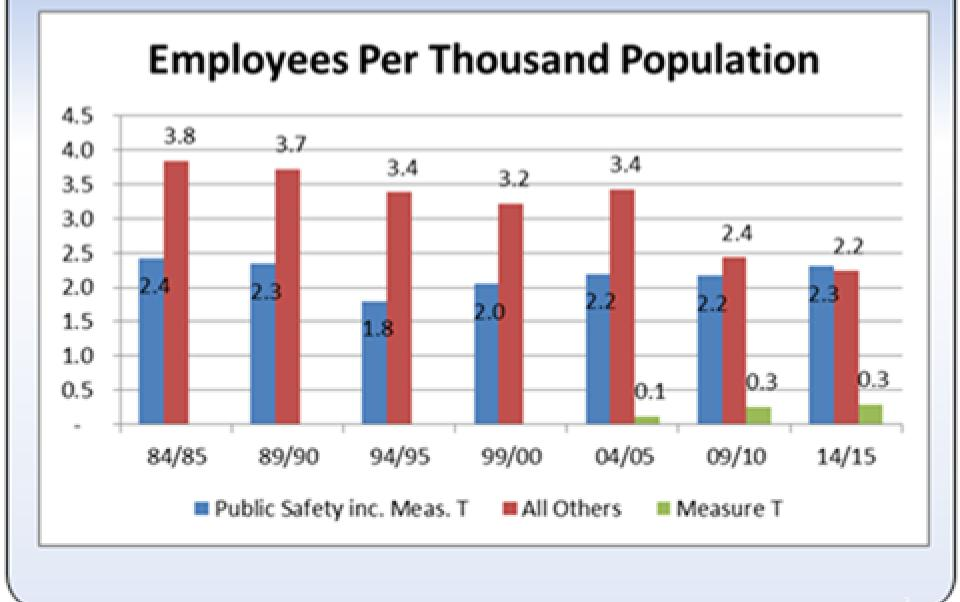
#### GOAL:

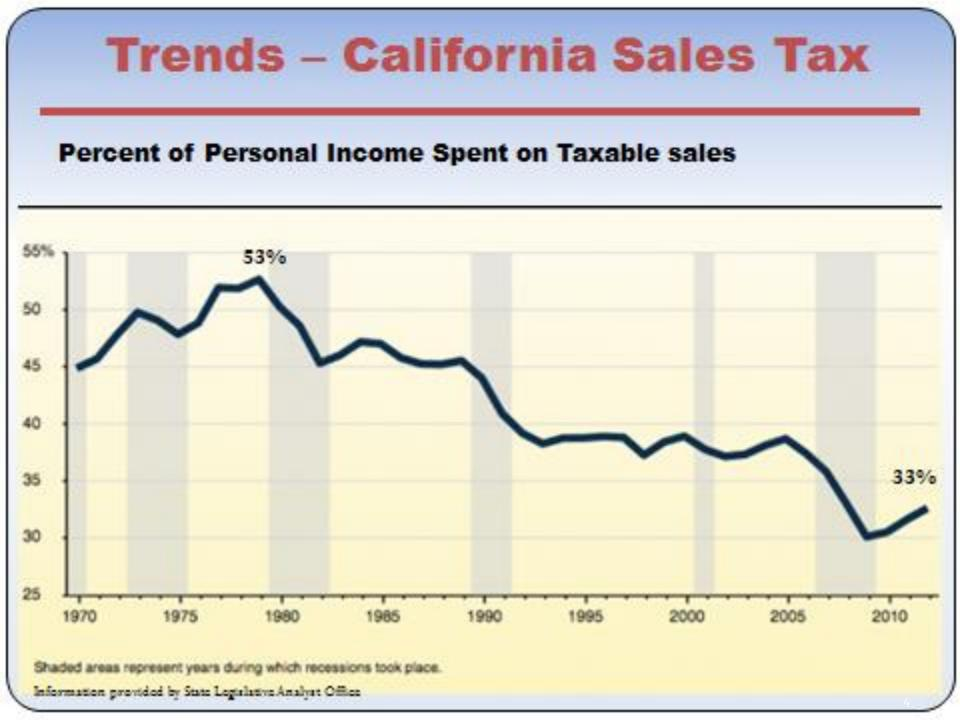
Sufficient revenues to maintain services

### CONCERN:


Narrow tax base, not adequate for demand

#### **Breakdown of Employee Types**






Cities in Tulare County					
Varied Tax Bases					
	Share of 1% Property Tax Rate	Sales Tax Override	Utility Users Tax Rate	TOT tax	
Dinuba	18.79%	0.75%	7%	10%	
Exeter	15.32%	None	5%	4%	
Farmersville	11.81%	0.50%	None	<u>None</u>	
Lindsay	14.79%	0.50%	6%	15%	
Porterville	11.80%	0.50%	6%	8%	
Tulare	14.09%	0.50%	6%	10%	
Visalia	<u>11.57%</u>	0.25%	None	10%	
Woodlake	15.76%	None	6%	None	



Visalia has a more narrow tax base than other cities

### Visalia vs Tulare

Average General Fund Spending Per Captia FY 2011/12				
	Population	GF Re	venues	Per Capita
Tulare	59,089	33,3	379,000	565
Visalia	125,770	54,6	560,000	435
		Differ	ence	130



### Local Options

#### Ongoing maintenance needs:

public safety, roads, parks, trails, buildings, parking lots, Rec. programs

- General A
  Revenue m
  Measure
  - A general revenue measure could be: - a sales, - utility, or
    - property tax.

50% voter approval, except for property tax which requires 2/3 voter approval Things to remember -Local Sales Tax Measure Would Help Maintain Visalia:

- Police	\$6.2 mm
- Fire	\$1.5
- Roads	\$5.6
- Rec and other services	<u>\$0.5</u>
Total	<u>\$13.8 mm</u>

1/2 Cent Sales Tax cost \$0.50 per \$100 yields \$10.8 mm/yr

# Questions

Local Level	Governing Body Approval	Voter Approval
City or county "general" taxes (revenues used for unrestricted purposes)	If consolidated with a regularly scheduled election of members of the legislative body: • 2/3 for transactions & use taxes • Other taxes: 2/3 for general law cities; majority for charter cities. If not consolidated, unanimous declaration of "emergency" required.	Majority
City or county "special" taxes (revenues used for specific purposes)	Majority (2/3 for transactions & use taxes)	2/3
All school or special district taxes	Majority	2/3
General obligation bonds	Majority	2/3 <sup>b</sup>
Other debt	Majority	None
Property assessments	Majority	Majority of affected property owners. Votes weighted by assessment liability
Property-related fees	Majority	2/3 of voters or majority of affected property owners <sup>e</sup>
Fees—all other	Majority	None

<sup>a</sup> Includes revenue and lease-revenue bonds and certificates of participation.

<sup>b</sup> Exception: The Constitution specifies that a majority of voters can approve bonds used for repairing or replacing unsafe public school buildings and 55 percent of voters can approve bonds for new school facilities under certain conditions.

<sup>c</sup> No vote required for gas, electric, water, sewer, refuse, or developer fees.

### Cost of Living Comparison Local tax Burden For Family of 3 -

			() ( \		
		Visalia	Tulare		
Ave. Median Income		54,019	46,274		
Median Home Value		212,500	183,700		
				Why	
Taxes Receive	ed by the (	City			
Property Tax Portion		238	249	Tulare's rate higher portion of 1%	
Property Tax Override		153	325	Tulare more overrides	
Sales Tax Portion		180	159	Visalia higher incomes	
Sales Tax Override		45	77	Tulare 2x Visalia's rate	
Utiltiy Taxes		-	220	Tulare has UTT	
Total		616	1,030		

•	40,000 Household Comparison				
	Revenue	Visalia	Tulare	Difference	
	Taxes Received by City	24,649,364	41,194,001	16,544,637	